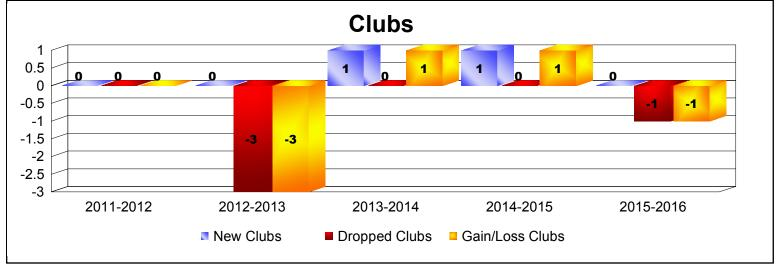
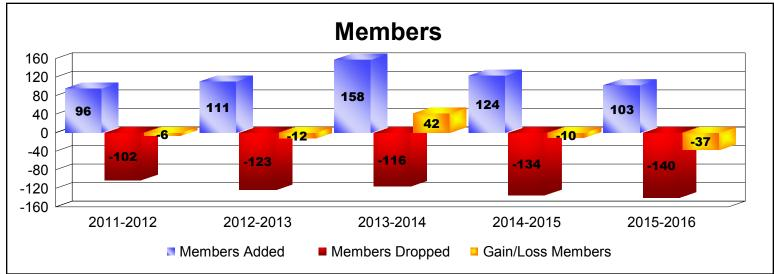
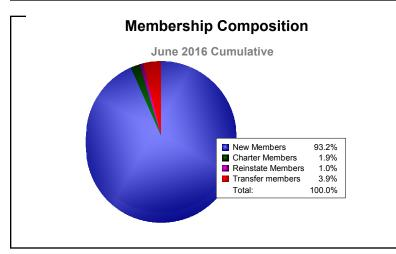
District 101 S

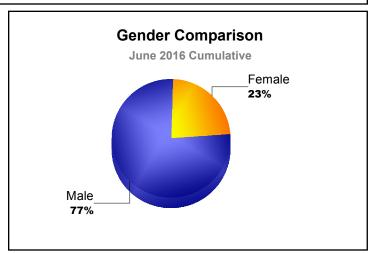
As of June 2016 Cumulative

Year	New Clubs	Dropped Clubs	Gain/ Loss Clubs	New Members	Charter Members	Reinstate Members	Transfer Members	Total Member Added	Total Members Dropped	Gain/ Loss Members
2011-2012	0	0	0	90	0	3	3	96	-102	-6
2012-2013	0	-3	-3	87	0	5	19	111	-123	-12
2013-2014	1	0	1	128	23	1	6	158	-116	42
2014-2015	1	0	1	89	25	5	5	124	-134	-10
2015-2016	0	-1	-1	96	2	1	4	103	-140	-37
Average	0	-1	0	98	10	3	7	118	-123	-5









MBR0065 Page 1 of 1 9/15/2016 10:42:14AM